Minimum disclosure document/monthly fund fact sheet

Kagiso Islamic Global Equity Fund November 2019

Date of issue: 13 December 2019

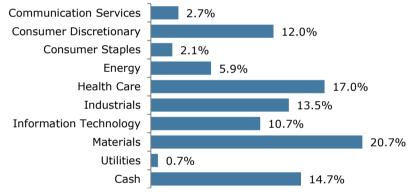


Risk and reward profile



This fund will generally be fully invested in a diversified portfolio of international equity securities, subject to the statutory investment limitations. The underlying investments will comply with Sharia requirements as prescribed by the Accounting & Auditing Organisation for Islamic Financial Institutions (AAOIFI) and will not invest in any interest-bearing instruments.

Asset and sector allocation



Top 10 equity holdings

Siemens	4.5%	Johnson Electric	3.0%
Nisshinbo	3.4%	Cisco Systems	2.9%
Evonik	3.3%	Spire Healthcare	2.9%
Inpex	3.2%	DuPont de Nemours	2.8%
JD.com	3.1%	LyondellBasell	2.8%
		Total	31.9%

Pricing: The Fund is valued and priced at 23:00 (Irish time) on each dealing day using the last traded price on each relevant market. The deadline for receiving instructions is 14:00 (South African time) each business day to ensure same day value. Forward pricing is used.

Kagiso Islamic Global Equity Fund is a sub-fund of Kagiso Global Asset Management ICAV. This Fund is managed by KBA Consulting Management Limited. The Fund and the Manager are authorised in Ireland and regulated by the Central Bank of Ireland.

Unit trusts are generally medium to long-term investments. The value of units will fluctuate and past performance should not be used as a guide for future performance. Kagiso does not provide any guarantee either with respect to the capital or the return of the portfolio(s). In addition, macroeconomic, political, foreign exchange, tax and settlement risks may apply. However, our robust investment process takes these factors into account. Unit trusts are traded at ruling prices and can engage in scrip lending and borrowing. Exchange rate movements, where applicable, may affect the value of underlying investments. Different classes of units may apply and are subject to different fees and charges. Kagiso has the right to close the portfolio to new investors in order to manage it more effectively in accordance with its mandate.

Additional information: Please read the Key investor information in conjunction with the Supplemental Deed of the fund and the Fund prospectus.



Portfolio Manager Abdulazeez Davids BCom (Accounting), CFA

Fund objective

A Sharia-compliant fund that aims to achieve a total portfolio return that is better than the world equity market, over the long term.

This fund is suitable for

Muslim investors, who are in their wealth accumulation phase, seeking a Sharia-compliant portfolio of international equities.

Investors should be able to withstand short-term market fluctuations in pursuit of maximum capital growth over the long term.

Invest with us

Client service: +(353)1 434-5122 Email: Kagiso_TA_Queries@ntrs.com

Fees and charges

(excl VAT)

Initial fee 0.00%

Management fee Class A 1.35% pa
Class B 0.85% pa

Fund registration no (ISIN) IE00BD5FJH01

Portfolio Manager

Abdulazeez Davids joined Kagiso in 2008 and is Head of Research. Previously he was with Allan Gray as an investment analyst and portfolio manager.

Sharia advisory and supervisory board members

Sheigh Mohammed Taha Karaan

Mufti Zubair Bayat Mufti Ahmed Suliman

Fund mandate International equities

Vehicle UCITS

Investment minimum Class A \$10,000 Class B \$1,000,000

Benchmark FTSE World Index

Launch date June 2018

Fund size \$29.12 million

Classification Islamic Global Equity Fund

Trustee Northern Trust Fiduciary Services

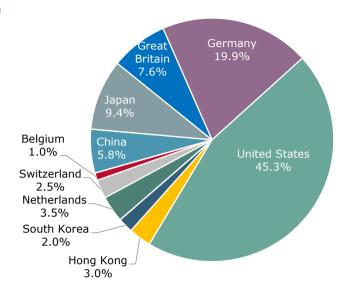
(Ireland) Limited

The Kagiso Islamic Global Equity Fund is approved for marketing in South Africa under S65 of the Collective Investment Schemes Control Act of 2002.

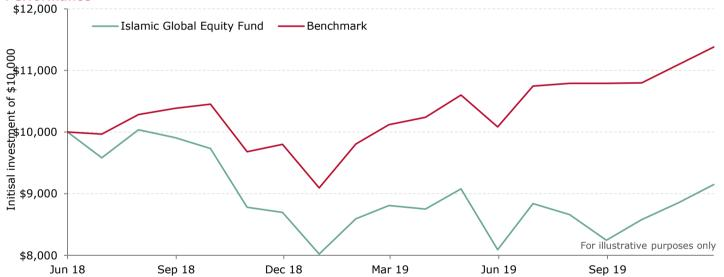
Kagiso Islamic Global Equity Fund November 2019



Geographic allocation



Performance¹



Source: Kagiso Asset Management, Bloomberg

Performance

	Fund	Benchmark	Outperformance
1 year	5.2%	14.6%	-9.4%
Since inception	-5.7%	8.1%	-13.8%

¹ Fund performance figures are gross of management fees . Calculations are based on a lump sum investment, with income reinvested and all performances are annualised. Please note that market and exchange rate fluctuations may affect the value, price or income of investments. Past performance should not be used as a guide for future performance.

Risk statistics

Fund	Benchmark
19.5%	13.9%
11.0%	16.5%
-20.1%	-13.0%
44.4%	72.2%
	19.5% 11.0% -20.1%

Consecutive months of change in the same direction